Model UF V 350 | Ultra-low temperature freezers with climate-neutral refrigerants

The BINDER ultra low temperature freezer ensures the safe storage of samples at -90 °C. It combines outstanding environmental friendliness with low energy consumption, convenient operation and an individual safety concept.

BENEFITS

- Lowest energy consumption in its class
- Environmentally-friendly refrigerants R-290 and R-170
- Thermal insulation with unique long-life VIPs (vacuum insulation panels)
- · Rust-proof interior made completely of stainless steel



Model 350



- Temperature range: -90 °C to -40 °C
- Lowest energy consumption in its class
- Powerful cascade compressor cooling unit
- Environmentally friendly refrigerants R-290 and R-170
- Thermal insulation with unique long-life VIPs (vacuum insulation panels)
- Innovative door gasket concept reduces buildup of ice
- Ergonomic door handle
- Rust-proof interior made completely of stainless steel



Model 350

- Detachable inner doors made of stainless steel
- 3 stainless-steel shelves providing flexible placement
- Zero-voltage alarm contact for in-house alarm system
- Internal data logger, measured values can be read out in open format via USB
- Ethernet interface
- 3 access ports, Ø 28 mm, rear

ORDERING INFORMATION

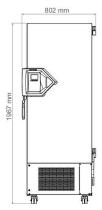
Interior volume [L]	Voltage	Option model	Version	ArtNo.
	230 V 1~ ph 50 Hz	Standard	UFV350-230V	9020-0453
382	120 V 1~ ph 60 Hz	Standard	UFV350UL-120V	9020-0454
	240 V 1~ ph 60 Hz	Standard	UFV350UL-240V	9020-0455

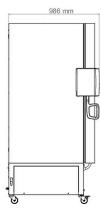
TECHNICAL DATA

Description	UFV350-230V ¹	UFV350UL-120V1	UFV350UL-240V1
Article Number	9020-0453	9020-0454	9020-0455
Performance Data Temperature			
Temperature range [°C]	-9040	-9040	-9040
Temperature variation at -80 °C [± K]	3.5	3.5	3.5
Temperature fluctuation at -80 °C [± K]	3.5	3.5	3.5
Cooling down time from 22 °C to -80 °C [min]	150	150	150
Aufwärmzeit bei Stromausfall			
Warm-up time during power failure from -80 °C / -122 °F to -60 °C / -76 °F [min]	170	170	170
Electrical data			
Rated Voltage [V]	230	120	240
Power frequency [Hz]	50	60	60
Nominal power [kW]	1.6	1.4	1.6
Unit fuse [A]	10	13	10
Phase (Nominal voltage)	1~	1~	1~
Measures			
Interior volume [L]	382	382	382
Net weight of the unit (empty) [kg]	226	226	226
Permitted load [kg]	160	160	160
Permitted load of individual compartment [kg]	40	40	40
Wall clearance back [mm]	100	100	100
Wall clearance sidewise [mm]	250	250	250
Internal Dimensions			
Interior width [mm]	486	486	486
Interior height [mm]	1300	1300	1300
Interior depth [mm]	605	605	605
Doors			
Inner doors	2	2	2
Unit doors	1	1	1
Housing dimensions not incl. fittings and connections			
Width net [mm]	706	706	706
Height net [mm]	1966	1966	1966
Depth net [mm]	938	938	938
Environment-specific data			
Energy consumption at set-point -80 °C and ambient temperature = 20 °C [kWh/d]	7.9	7-9	7-9
Average heat dissipation at set-point -80 °C and ambient temperature = 20 °C [W]	330	330	330
Sound-pressure level [dB(A)]	47	47	47
Fixtures			
Number of shelves (std./max.)	3/13	3/13	3/13
Load-variants			
Freezer racks per compartment	3	3	3
Cryoboxes, 50 mm	264	264	264

¹ All technical data is specified for unloaded units with standard equipment at an ambient temperature of +22 °C ±3 °C and a power supply voltage fluctuation of ±10%. The temperature data is determined in accordance to BINDER factory standard following DIN 12880, observing the recommended wall clearances of 10 % of the height, width, and depth of the inner chamber. All indications are average values, typical for units produced in series. We reserve the right to change technical specifications at any time.

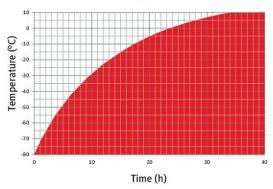
DIMENSIONS incl. fittings and connections [mm]





CHARTS

Pull-up time during power failure



Ambient temperature 22 °C, no load

Heating up rate

Cooling down rate

OPTIONS

Designation	Description	*	ArtNo.
Alarm system, battery- backed	for maintaining temperature display, alarm messages, and communication	-	8012-2279
Analog output 4-20 mA	for temperature values (output not adjustable)	-	8012-1898
Calibration certificate, expanded	for temperature; for extending the measurement in center of chamber to include another test temperature	=	8012-1126
Calibration certificate,	for temperature, measurement in center of chamber at specified temperature	=	8012-0031
temperature	temperature measurement incl. certificate, 20 measuring points at specified temperature	-	8012-0925
Compartment doors	Foam-filled compartment doors with gasket	-	8012-2274
CO ₂ backup cooling	factory installed (allow for increased depth of UF V: 1085 mm), includes the option of a battery-backed alarm system	-	8012-2278
Door lock	lockable door handle	-	8012-1911
Shipping pallet	with unloading ramp for installing unit without forklift	_	8012-2277
Switch cover	Lockable main switch cover	-	8012-1980

^{*} Notes > See last page

ACCESSORIES

Designation	Description	*	ArtNo.
	C 13 refrigerator connection cable with BS 1363 British plug	-	5023-0285
; m power cable	C 13 refrigerator connection cable with CEE 7/7 European plug	-	5023-0283
	C 13 refrigerator connection cable with type 13 Swiss plug	-	5023-0284
APT-COM™ 4 BASIC-	for simple logging and documentation requirements with up to 5 networked units.		
Edition	version 4, BASIC edition	-	9053-0039
APT-COM™ 4 GLP- Edition	for working under GLP-compliant conditions. Measured values are documented in a tamper-proof way in line with the requirements of FDA Regulation 21 CFR 11.		
Luition	version 4, GLP edition	-	9053-0042
APT-COM™ 4	convenient unit and user management built on the BASIC edition. Suitable for networking up to 100 units.		
PROFESSIONAL-Edition	version 4, PROFESSIONAL edition	-	9053-0040
Chamber rack with	for 5x4 standard boxes (50 mm) incl. boxes, dimensions: H 285 x W 140 x D 560 mm	-	6017-0046
	for 5x4 standard boxes (50 mm), dimensions: H 285 x W 140 x D 560 mm	-	6017-0045
drawer, stainless steel	for 6x4 standard boxes (50 mm) incl. boxes, dimensions: H 340 x W 140 x D 560 mm	_	6017-0052
	for 6x4 standard boxes (50 mm), dimensions: H 340 x W 140 x D 560 mm	_	6017-0051
-	for 5x4 standard boxes (50 mm) incl. boxes, dimensions: H 276 x W 139 x D 558 mm	_	6017-0042
	for 5x4 Standard boxes (50 mm), dimensions: H 276 x W 139 x D 558 mm	_	6017-0041
Chamber rack, aluminum	for 6x4 standard boxes (50 mm) incl. boxes, dimensions: H 331 x W 139 x D 558 mm	_	6017-0048
	for 6x4 standard boxes (50 mm), dimensions: H 331 x W 139 x D 558 mm	_	6017-0047
	for 5x4 standard boxes (50 mm) incl. boxes, dimensions: H 276 x W 139 x D 558 mm	_	6017-004
Chamber rack, stainless	for 5x4 standard boxes (50 mm), dimensions: H 276 x W 139 x D 558 mm	_	6017-004
steel	for 6x4 standard boxes (50 mm) incl. boxes, dimensions: H 331 x W 139 x D 558 mm	-	6017-0050
	for 6x4 standard boxes (50 mm), dimensions: H 331 x W 139 x D 558 mm	_	6017-004
Cryoboxes	set consisting of 36 cardboard boxes with sample dividers	_	6017-0053
Deicing kit	consisting of de-icing tray, wiper and scraper	_	8012-227
	For temperature range -40 °C to -60 °C, 3 provided in set, including shelf supports		
Grid shelf	stainless steel	_	8012-2246
pH-neutral detergent	concentrated, for gentle remove of residual contaminants; 1 kg	_	8012-2250
pri neutral detergent	IQ/OQ documents – supporting documents for validation performed by customers, consisting of: IQ/OQ checklists incl. calibration guide and comprehensive unit documentation; parameters: temperature, CO ₂ , O ₂ , pressure, depending on unit		
	Digital in PDF format	-	7057-000
	Hard copy inside folder	_	7007-000
Qualification documents	$IQ/OQ/PQ$ documents – supporting documents for validation performed by customers, according to customer requirements, PQ section added to qualification folder IQ/OQ ; parameters: temperature, CO_2 , O_2 – or pressure, depending on unit		
	Digital in PDF format	-	7057-000
	Hard copy inside folder	-	7007-000
	Incl. shelf supports		
Shelf	stainless steel	_	8012-227
WLAN kit	The kit contains a client bridge that establishes a wireless connection between BINDER units and APT-COM4, LIMS, or customer-specific software via an Ethernet interface. It provides an alternative solution in situations where units need to be positioned in locations without an on-site Ethernet connection. In secured networks, installation and configuration must be performed by the customer's IT service.	-	8012-226

^{*} Notes > See last page

SERVICES

Designation	Description	*	ArtNo.
Maintenance contracts			
Installation services			
Maintenance services			
Calibration services			
Validation services			
BRONZE 3-year maintenance contract	Maintenance service as contractually agreed, visual inspection of mechanical and electrical components, check of control response, 20% discount on spare parts	05	DL20-0710
Calibration cortificate temporature	Calibration of one (1) test temperature specified by the user in center of chamber, including certificate	03, 04, 05	DL30-0101
Calibration certificate, temperature	Extension of calibration of one (1) additional test temperature specified by the user in the center of the usable space, including certificate	03, 04, 05	DL30-0102
Execution of IQ/OQ	Execution of IQ/OQ in accordance with qualification folder	05	DL41-0200
Execution of IQ/OQ/PQ	Execution of IQ/OQ/PQ in accordance with qualification folder	05	DL44-0500
GOLD 3-year maintenance contract	Maintenance service as contractually agreed, visual inspection of mechanical and electrical components, check of control response, 20% discount on spare parts, testing of all key functions, replacement of wear parts, calibration of one test temperature specified by the user in the center of the usable space, including certificate	05	DL20-0910
Installation of CO2 backup cooling	Installation of CO ₂ backup cooling on unit	05	DL02-8002
Maintenance	One-off maintenance service in accordance with maintenance schedule. Visual inspection of mechanical and electrical components, testing of all key functions. Calibration of a test temperature specified by the user in center of usable space without certificate	05	DL20-0200
SILVER 3-year maintenance contract	Maintenance service as contractually agreed, visual inspection of mechanical and electrical components, check of control response, 20% discount on spare parts, testing of all key functions, calibration of one test temperature specified by the user in the center of the usable space, without certificate	05	DL20-0810
Temperature measurement, 20 measuring points	Temperature measurement with 20 measuring points with a set value specified by the user, including certificate	03, 04, 05	DL30-0620
Unit commissioning	Connect the unit to the customer-side connections (electricity, water, wastewater, gas), basic functions check, brief operating instructions. (excl.: unpacking, setup, controller instructions, programming, installation work)	05	DL10-0300
Unit instructions	Instruction regarding operating principle and basic functions of the unit, operation of the control electronics including programming	05	DL10-0700

^{*} Notes > See last page

NOTES

- Condensation may occur in the area around the access port. Access ports may be placed in custom locations for an additional charge. UL mark is not granted when this option is used.
- 02
- Sensor calibration is performed in an accredited calibration laboratory. 03
- Calibration is performed according to the BINDER factory standard.
- Quoted prices do not include travel costs. Please refer to the chapter on BINDER Service for travel costs for your region. Quoted prices for services performed in Switzerland do not include a country-specific added fee (available on request).

BINDER GmbH

Tuttlingen, Germany TEL +49 7462 2005 0 FAX +49 7462 2005 100 info@binder-world.com www.binder-world.com

BINDER Asia Pacific (Hong Kong) Ltd.

Kowloon, Hong Kong, P.R. China TEL +852 39070500 FAX +852 39070507 asia@binder-world.com www.binder-world.com

BINDER Environmental Testing Equipment (Shanghai) Co., Ltd. Shanghai, P.R. China TEL +86 21 685 808 25 FAX +86 21 685 808 29 china@binder-world.com www.binder-world.com

BINDER Inc. Bohemia, NY, USA TEL +1 631 224 4340 FAX +1 631 224 4354 usa@binder-world.com www.binder-world.us